

item #	
model #	
project #	
sis#	
aia #	



# COOK & HOLD CHT281E

Static low temperature oven

## CONSTRUCTION FEATURES

- Two separately controlled compartments
- All-around rubber bumpers
- Total thermic insulation with rock or glass wood
- Long lasting front seal, made up of food-grade and high-heat resistant silicone
- Removable side racks to facilitate cleaning
- Static heating provided by low consumption wire heating element that coils up all the chamber
- Ergonomic and fully built-in door handles with magnetic closure
- Mounted on four 150 mm diameter castors, two of which with brake
- Ergonomic handle for pushing and guiding
- Easy access to facilitate maintenance and repair
- Opposite side opening

## FUNCTIONAL FEATURES

- Two separate electronic controls
- Operating temperature  $30^{\circ} \div 120^{\circ}C$
- Adjustable humidity vents on the doors
- Chamber with safety thermostat
- Manual keyboard lock

#### STANDARD SUPPLY

- Removable GN 1/1 tray racks
- Internal core probe

## OPTIONS & ACCESSORIES

ш	Kit feet
	Grids
	Trays



### **TECHNICAL INSTALLATION DIAGRAM**

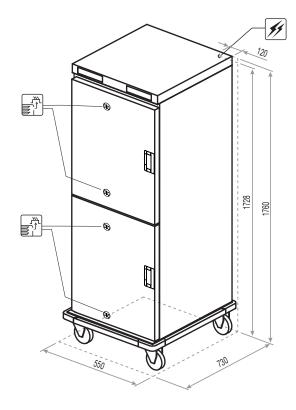
Electricity supply cable inlet

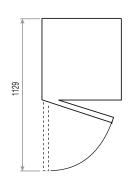


Vent for excess humidity



Important - Drawing and dimensions refer to the standard version. They may change with the addition of accessories or options.



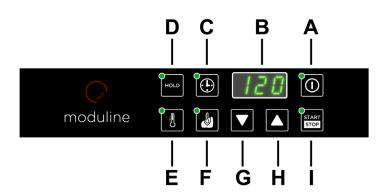


Overall dimensions Amps. 550 x 730 x 1760h 8,7 (230V)  $(W \times D \times H) - mm$ [A] Trays capacity -Working (8+8) x GN 1/1 - (75) 30 ÷ 120 temperature [°C] distance [mm]  $8 \times 65 (h) + 8 \times 65 (h)$ **Product max** Tray max. height  $3 \times 150 (h) + 3 \times 150 (h)$ capacity [Kg]

[mm]  $2 \times 200 \text{ (h)} + 2 \times 65 \text{ (h)}$  and  $2 \times 200 \text{ (h)} + 2 \times 65 \text{ (h)}$ 

Net weight 94 [Kg] AC 220-240V 50/60Hz Power supply

**Total input** 2 (230V) [kW]



- ON/OFF switch Α
- Display
- С Time selection key
- Keeping warm key D
- E Temperature selection key
- F Core probe on/off key
- G Temperature decrease key
- Н Temperature increase key
- START/STOP key

#### MODULINESRL