

•	cciii m	
n	nodel #	
p	roject #	
s	is#	
а	ia#	



## COMBI GCE110T Combi oven

itam #

# CONSTRUCTION FEATURES

- Tightness chamber with radiused corners
- Total thermic insulation with rock or glass wool
- Long lasting front seals made up of food grade of high heat resistance
- Removable side racks to facilitate cleaning
- Internal drain for easy cleaning
- Ventilated heating provided by high efficiency protected heating elements
- Snap-shut door
- · Adjustable feet
- Easy access to facilitate maintenance and repair
- Double low-emission glass door with internal ventilation
- Openable inside glass of the door
- Condensation drip tray under the door and connected to the oven drainage system.

## FUNCTIONAL FEATURES

- Electronic control panel 7" capacitive multitouch
- Simplified, user-friendly controls
- Periodic reversal of direction of rotation of the fan for better air distribution
- Automatic stopping of fans when the door is opened
- End-of-cycle buzzer
- Chamber with safety thermostat
- Operating temperature: from 30°C to 280°C in Convenction mode, from 30°C to 280°C in Mixed Steam - Convenction mode, from 30°C to 130°C in Direct Steam mode
- The cooking program can be divided into different phases
- Delta T function
- Consumption analysis function
- Automatic humidity exhaust system after cooking
- Self-diagnosis system
- Automatic telemetric registration system
- Steam condensation system
- Chamber cooling program
- USB port: software, HACCP data and recipes always at your fingertips and keeping up with the work evolution.
- EcoWash self-cleaning system

- Recipe Mix feature: once you set a program or choose a recipe, Combi suggests the food than can be cooked together to optimize time and cooking loads.
- MultiLevel function: Combi is able to manage different dishes with different cooking times or temperatures
- IdealWarm function: the intelligent temperature decrease in the cavity at the end of the cooking cycle allows perfect warm holding
- Climachef system
- FlashDry instant dehumidification function of the chamber.
- SpeedGrade fan speed adjustment
- The adaptive system for the energy calibration of the FitPower function adjusts and optimizes energy comsumption based on usage.
- PadLock: key lock system with password
- ProTime system allows you to set the date and the time you want the oven to preheat or start working.
- SD Card: memory expansion with built-in SD card slot
- Multipoint core probe
- Glazed door plus lighting
- Removable GN1/1 tray racks

	OPTIONS
&	<b>ACCESSORIES</b>

☐ Supports	Detergent/Rinsing agent	Air condensation hood
☐ Needle core probe, thin	☐ Grids	Opposite side opening
☐ Single-point core probe	☐ Trays	☐ Integral quenching system
External hand shower	☐ Sound silencer	☐ Door lock with key
☐ Water filter system		Power surge control set-up

#### MODULINESRL



### **TECHNICAL INSTALLATION DIAGRAM**

Electricity supply cable inlet



Safety vent humidity



Chamber drain



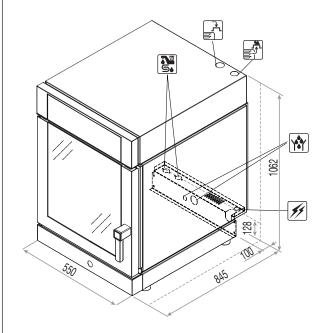
Softened water inlet

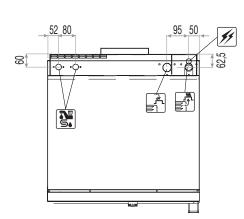


Adjustable vent for excess humidity




Important - Drawing and dimensions refer to the standard version. They may change with the addition of accessories or options.





Overall dimensions (W x D x H) - mm	550 x 845 x 1062h	Product max capacity [Kg]	24
Trays capacity	10 x GN 1/1	Total input [kW]	12,65 (400V)
Distance [mm]	64	Amps. [A]	18,3 (400V)
Power supply	380-415V 3N 50/60Hz	Water pressure [kPa]	150 ÷ 500
Working temperature [°C]	30 ÷ 280	Net weight [Kg]	100

Status reporting LED / stand-by key



### 7" capacitive multitouch easy-to-browse display

- Temperature control from 30°C Cooking mode with delta-t to 280°C
- · Time control
- 3 Cooking modes: convection, steam, combined convection steam
- Automatic cooking programs divided into 6 categories
- Ability to manage up to 10 cooking phases for each program
- · Favourite programs section
- · Cooking with core probe

- Climate control in the cavity with climachef system
- · Recipe book customised with pictures
- Speedgrade: fans speed control
- · Special features: multilevel, recipemix, idealwarm, flashdry, fitpower, protime, padlock, ecowash

#### MODULINESRL